

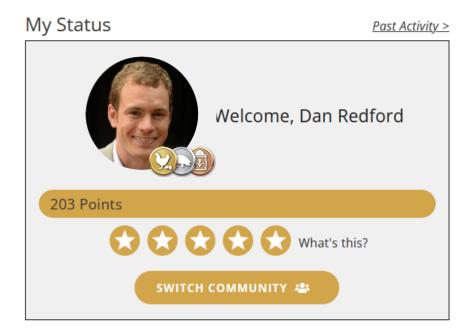
Soy Excellence Center Community Pod

How to Accrue Points and Achieve Status

Community Point Structure

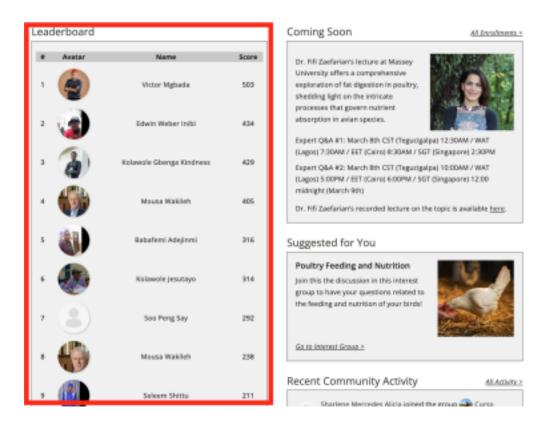
Badge Status

Members can earn a badge if they are identified by their region as a top performer based on the number of points they've accrued. Gold and Silver badges are currently available and are issued quarterly. If you are awarded a badge, it will appear on your profile picture on My Status in your dashboard. If you have any questions, please reach out to your local center lead.




Leaderboard

On the **Community Pod Dashboard** you can scroll down to view the **Leaderboard**, shown in the image below. To compete for the top positions on the leaderboard, you must accrue points. You will be recognized regionally as well as globally. Contact your regional program leader to learn more about your local incentives program.



Accruing Points/Star Levels

Stars indicate participation in the community; to unlock another star you must reach a certain number of points. Each star level will unlock a new incentive. You will receive one star for each 1000 points you accrue in the community. You can earn up to 5 stars (5000 Points).



Note: Star Levels are independent of POD Status.

The chart below shows you how many points you can acquire for completing tasks such as completing your profile, joining an interest group, taking quizzes, etc.

ТҮРЕ	POINTS
Complete Profile	4
Open Features Articles (RSS)	1 (max 10 per month)
Comment on Articles	4
Join Interest Groups	2
Post a Question to the Discussion Board	2
Respond to Question on Discussion Board	2
Participate in Community Event	4
Post Comments to Expert Forum	2
Watch Informal Supplemental Training Videos	3
Quizzes	1 per correct question
Participate in In-Person Events	4
Take Survey or Poll	1